Automatic Gesture Recognition in Robot-assisted Surgery with Reinforcement Learning and Tree Search

Xiaojie Gao, Yueming Jin, Qi Dou, and Pheng-Ann Heng

Abstract-Automatic surgical gesture recognition is fundamental for improving intelligence in robot-assisted surgery, such as conducting complicated tasks of surgery surveillance and skill evaluation. However, current methods treat each frame individually and produce the outcomes without effective consideration on future information. In this paper, we propose a framework based on reinforcement learning and tree search for joint surgical gesture segmentation and classification. An agent is trained to segment and classify the surgical video in a human-like manner whose direct decisions are re-considered by tree search appropriately. Our proposed tree search algorithm unites the outputs from two designed neural networks, i.e., policy and value network. With the integration of complementary information from distinct models, our framework is able to achieve the better performance than baseline methods using either of the neural networks. For an overall evaluation, our developed approach consistently outperforms the existing methods on the suturing task of JIGSAWS dataset in terms of accuracy, edit score and F1 score. Our study highlights the utilization of tree search to refine actions in reinforcement learning framework for surgical robotic applications.

Index Terms—Surgical gesture recognition, Deep reinforcement learning in robotics, Tree search, Robotic surgery

I. INTRODUCTION

Robot-assisted surgery facilitates surgeons to perform a variety of complex operations in minimally invasive surgery and improves the precision of surgical manipulation in the meanwhile. For example, the *da Vinci* surgical system is designed to assist certain surgery and widely used in nowadays clinical procedures, with a large amount of video visual and kinematic data recorded [1]. Towards an intelligent operating theatre, developing data-driven methods which can learn to recognize the surgical gestures is a fundamental task. The goal is to segment a sequence of surgical operations given in video format, i.e., classifying each frame into a specific type of surgical gesture, such as *positioning needle*, *orienting needle*, and *pulling the suture*, etc.

Automatically recognizing the robotic gestures in surgical process plays an important role for surgery surveillance [2], automatic skill assessment [3]–[5], and surgery training [6]. Identifying which action is being operated is also crucial for developing the context-aware theatre [7] and autonomous robotic surgery systems [8]. These applications help reduce the mental cognitive workload of surgeons and

improve reliability and safety of the robot-assisted surgery. However, the development of automatic surgical gesture recognition method is challenging, as the gesture usually includes complex multi-step actions and sometimes intricate maneuvers [9]. Also, variability in users' manipulation habits and proficiency makes the problem even more complicated.

Some studies have been conducted for surgical recognition tasks, ranging from phase recognition to fine-grained gesture and action recognition. Classical approaches have been based on statistical models and unsupervised learning methods, e.g., Hidden Markov Model (HMM) was exploited for automatic phase recognition [10]. A sparse HMM was proposed to improve the expressive power of discrete or Gaussian observations [11]. Fusing video and kinematic data, a combined Markov/semi-Markov conditional random field (MsM-CRF) model was exploited for joint segmentation and recognition of surgical gestures [12]. In [13], a temporal CRF model was combined with a frame-level representation based on discriminative sparse coding. However, these methods produce suboptimal outcomes because of either loss of long-term dependency or severe over-segmentation problems [14]. Gaussian Mixture Model (GMM) initialized by the k-means clustering algorithm was used to estimate segmentation points [15]. A hierarchical Dirichlet Process GMM was proposed to learn the segmentation criteria [16]. To avoid tedious parameter tuning, a GMM-based algorithm was designed under weak supervision [1]. However, the manual feature extraction used in these methods is relatively subjective with limited representation capability.

For better feature extraction, methods using deep learning (DL) techniques have achieved impressive results in surgical recognition. Long Short Term Memory (LSTM) network was used to maintain the temporal information among frames [17]. Designed to better extract low-level features, segmental spatiotemporal convolutional neural network (Seg-ST-CNN) outperformed temporal models like LSTM [18]. In [19], [20], Temporal Convolutional Network (TCN) learned a hierarchy of intermediate feature representations and formed an encoder-decoder framework. Combining a deep ResNet [21] with an RNN network, recurrent convolutional network was proposed to identify the surgical phase from videos [22], [23]. These methods concentrate on frame-wise accuracy, however, segment-level performance is not fully focused which is limited by their training loss functions [14].

Recently, deep reinforcement learning (RL) was applied to gesture recognition. An agent learned its policy by interacting with the environment, i.e., surgical data, and achieved a stateof-the-art segment-level performance [14]. Since the agent

This work was partially supported by HK RGC TRS project T42-409/18-R, and a grant from the National Natural Science Foundation of China (Project No. U1813204) and CUHK T Stone Robotics Institute.

X. Gao, Y. Jin, Q. Dou and P. A. Heng are with the Department of Computer Science and Engineering, The Chinese University of Hong Kong. Q. Dou and P. A. Heng are also with the CUHK T Stone Robotics Institute. *Corresponding author at: qdou@cse.cuhk.edu.hk (Qi Dou).*

relies on a neural network to produce decisions, the network confusion [22], [24] problem remains unsolved for some rarely appeared gestures. Considering information from different stages might be a promising solution to this problem. This group of works target at generating more robust decisions than direct outputs for sequential decision problems. In [25], [26], the capacity of AphaGo was enhanced by a large margin over the raw network, since Monte Carlo tree search (MCTS) [27] provides a look-ahead approach to bring statistics from future states. Although MCTS was designed for two-player games originally, Schadd *et al.* raised single-player MCTS, where the average and best scores were both considered [28].

In this paper, we come up with a novel and generic reinforcement learning framework for surgical video segmentation and classification through tree search. The proposed method is a search-based algorithm which produces current decisions by looking ahead into the future. We claim that it is only necessary to search for the frames that the policy agent produces uncertain decisions, which saves a lot of computing time. Hence, we design a gateway component to decide when to think carefully with the value network. More specifically, if the agent feels very confident about the output decisions, i.e., the maximum probability is above a threshold, decisions from a policy network are directly used to segment the input sequences; if not, tree search is invoked by considering the outputs from a policy and a value network. Our main contributions are summarized as follows:

- We propose a novel reinforcement learning based framework which performs in a human-like manner to generate decisions by jointly leveraging a policy network and a value network.
- We present a new tree search algorithm for decision refinement by potentially considering the future frames. This is crucial for accurate prediction of surgical gesture in online mode.
- We evaluate our proposed method on the public robotic surgery dataset of JIGSAWS. Our agent outperforms state-of-the-art results on surgical gesture recognition.

II. PRELIMINARY

1) Reinforcement learning: RL is about an agent interacting with the environment and learning to behave tactfully according to rewards in essence. This sequential decision problem can be formalized into a finite Markov Decision Process (MDP) [29] where the sets of states, actions, and rewards have a finite number of elements. At each step t, the agent faces some state $S_t \in S$ and selects an action $A_t \in \mathcal{A}(s)$ based on S_t . One time step later, the agent receives a numerical reward $R_{t+1} \in \mathcal{R} \subset \mathbb{R}$. Then, the environment transfers to a new state S_{t+1} at probability $p(S_{t+1}|S_t, A_t)$ and the agent wants to learn the optimal policy $\pi(S_t)$ which is a distribution towards action set. The trajectory of agent is $S_0, A_0, R_1, S_1, A_1, R_2, ...$ The goal is to maximize the accumulated rewards in an episode. 2) Monte Carlo tree search: MCTS grows a search tree by asserting newly gained information asymmetrically [30]. It includes four steps in each simulation process [27]: selection, expansion, simulation, and backup. Firstly, the most urgent node is selected by a tree policy. Then, one or more child nodes are expanded by the selected node. Thirdly, a complete episode is run under rollout policy from one of its newly-added child nodes. Eventually, the simulation outcome is used to update the statistics of its ancestors. After a certain number of simulations, the next action can be chosen according to the statistics from the simulated outcomes.

III. METHODS

In this section, we formulate our problem using an MDP model [14], in which the agent regards the visual features as environment states and surgical gesture recognition as decisions. The Fig. 1 depicts an overview of our framework which is mainly consisted of a policy network and a value network. These two networks work together in a hierarchical way. We will describe each component in details, and particularly for the proposed tree search algorithm which is key to our framework.

A. Problem setup

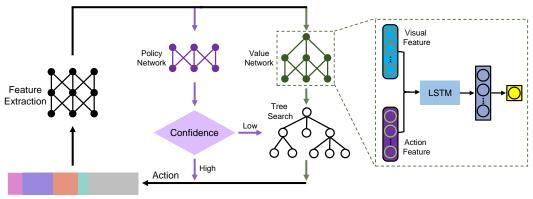
To segment and recognize the surgical gestures from the video data, the agent starts at the beginning of the video sequence $\{x^t\}_{t=0}^T$ and moves towards the end of the sequence. Based on the observation at some position, i.e., the environment state, the agent selects an action $a_i = (k, c)$ consisting of a step size k and a gesture class c for the frames stepped over. The length of k can choose a small step k_s or a large step k_l based on the confidence in the gesture prediction to give. When the agent goes over all the data sequence $\{x^t\}_{t=0}^T$, the episode ends and this trajectory can be evaluated by user-preferred criteria.

This problem can also be regarded as a path-finding problem that the agent wants to give a sequence of actions to get the maximum scores given pre-defined criteria. At each state, there are b actions to be chosen from and the complexity is exponential. In fact, with the ground truth label sequence $\{y^t\}_{t=0}^T$, the optimal path is definite. In this paper, the proposed approach helps the agent consider the best path to go ahead.

A high-quality feature base is crucial for taking good advantage of our method. In this regard, we exploit the high-level representative TCN features as the input of our neural networks [19]. Specifically, the video data are first processed by a spatial CNN [18] to generate raw features. Then, we retrain the TCN model with modifying the original loss to the weighted cross-entropy loss [14]. Finally, the TCN features $\{s_{tcn}^t\}$ can be obtained from the last hidden layer of our well-trained TCN model.

B. Policy network

The policy network takes input as the environment state and outputs a distribution over action space [14]. Then, the



Surgical Data Sequence

Fig. 1. Overview of our proposed deep reinforcement learning based method for automatic surgical gesture recognition. Our framework consists of a policy network and a value network with tree search, which work together in a complementary manner.

observation at frame t is defined as

$$s_{p}^{t} := (s_{tcn}^{t}, s_{tcn}^{t+k_{s}}, s_{tcn}^{t+k_{l}}, s_{trans}, s_{hot}),$$
(1)

where s_{trans} are probabilities from a statistical language model [31] and s_{hot} is a one-hot vector indicating the gesture class given by the last action. The reward for each action is given by

$$r(s_p^t, (k, c)) := \alpha k - \sum_{t'=t}^{t+k-1} \mathbf{1}(y^{t'} \neq c),$$
(2)

where α is a weight parameter. This reward definition incites larger steps while penalizes wrong predictions. Then, the policy is optimized by using the Trust Region Policy Optimization [32].

C. Value network

The value network takes as an input the representation of the environment state and the action choice of the agent, and outputs an advantage score of each action. The observation at frame t is defined as

$$s_v^t := (s_{tcn}^t, s_{hot}^t), \tag{3}$$

where s_{hot}^t is a one-hot vector indicating the conjectured gesture class of the frame t. Note that s_{hot}^t and s_{hot} share the same kind of representation. Here, we regard $\{s_v^t\}$ as a new sequence data to jointly consider the surgical data and candidate gesture categories, which is then sent to a recurrent neural network. The reward for each action is

$$r(s_v^t, (k, c)) := \sum_{t'=t}^{t+k-1} \mathbf{1}(y_{t'} = c) - \sum_{t'=t}^{t+k-1} \mathbf{1}(y_{t'} \neq c).$$
(4)

Thus, the range of the global mean reward is [-1, 1].

The sketchy structure of the value network is demonstrated in Fig. 1. The input layer of the value network receives a sequence vector by concatenating TCN feature and its possible class. It connects to one hidden layer of LSTM and a fully connected layer, both with 32 neurons. In the output layer, we use a Tanh nonlinearity to produce a scalar.

Since the ground truth label sequence is available, we can directly employ supervised learning approach to train

the network. The expert experiences are created with the ground truth labels. To be mentioned, we utilize training data augmentation to alleviate overfitting, in which the agent generates non-expert predictions using random strategy.

Until an episode ends, the overall mean reward \bar{r}^* for each frame t is obtained and the data is stored as (s_v^t, \bar{r}^*) . Randomly chosen sequences with length K are sent to LSTM [22] and the mean square loss function is optimized by Adam optimizer [33]. To establish longer dependence over each frame, the model is trained with increasing K [34].

D. Tree search algorithm

We design a single-player tree search algorithm to fuse the outputs from a policy network and a value network. Since the environment behavior is deterministic, the constructed search tree does not contain the nodes for the environment. The purpose of the tree search is to return the best possible path starting from the current frame and help the agent make decisions. Since the prior probability of each child node is conditional on its parent node, a tree structure is applied to preserve this information. To facilitate the retrieval of the best path in the tree, we design a tree structure that each parent node preserves the maximum action value among all its child nodes. It is trivial that the node with maximum value can be chosen greedily from the root node.

The prior probabilities of child nodes are computed using a policy network:

$$\boldsymbol{p}(s) = f_p(s_p^t). \tag{5}$$

Due to the step length k of each action, we use the average of the k sequential outputs from the value network f_v as the estimation of the global mean reward, i.e.,

$$\bar{r}(s) = \frac{1}{k} \sum f_v([s_v^t : s_v^{t+k}]), \tag{6}$$

where $[s_v^t: s_v^{t+k}]$ is the observation sequence from current frame to the next *k*th frame. If *s* is a leaf node, its state value is calculated by

$$v(s) = \text{mean}\{\bar{r}(s')\}, \text{ for } s' \text{ in the path } s_0 \to s,$$
 (7)

where s_0 is the root node. Each leaf node re-evaluates the global mean reward by averaging all the exiting estimations

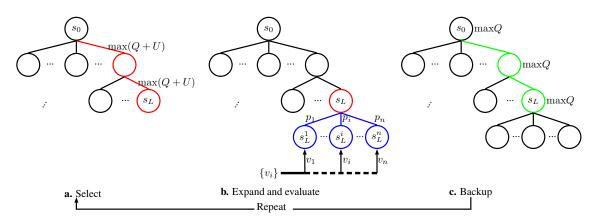


Fig. 2. Tree search pipeline. **a**. Each search traverses the tree following the selection criterion from the root node. **b**. The leaf node s_L expands all its child nodes and the prior probabilities are delivered to child nodes; each child node is evaluated to store its state value. **c**. All action values of the nodes in this search trajectory is updated to reflect the maximum value in its branches.

from the same path because average lowers the variance. Because of the tree property stated above, the action value of each node is equivalent to

$$Q(s,a) = \max_{s'|s,a \to s'} v(s'), \tag{8}$$

where $s, a \rightarrow s'$ indicates that a path eventually reached a leaf node s' after taking an action a from s. Actually, each node stores the estimation of the optimal path through itself.

The overall tree search process is illustrated as follows. In Fig. 2-a, the selection starts from the root node s_0 and ends until a leaf node s_L is encountered. At each of these steps, an action with the maximum sum of Q(s, a) and upper confidence bound (UCB) is selected:

$$a' = \arg\max_{a} \left(Q(s, a) + U(s, a) \right).$$
 (9)

The policy distribution from the policy network is added into U(s, a) to help narrow the search space,

$$U(s,a) = c_{\text{puct}} \left(1 + p(s,a)\right) \frac{\sqrt{\sum_{b} N(s,b)}}{1 + N(s,a)},$$
 (10)

where c_{puct} is a constant determining the level of exploration and N(s, a) is the visit count of edge (s, a). In this phase, the optimal information is used to guide the search due to the reachability of each state and UCB enforces the agent to consider the rarely visited nodes.

In Fig. 2-b, all child nodes $\{s_L^i\}$ of s_L is expanded in the tree. The policy network evaluates s_L to deliver prior probability p_i to each child node s_L^i by Eq. (5), while state values of the newly expanded nodes are generated using Eq. (6) and Eq. (7). Note that the value network is utilized in a batch style and actions with the same step length are included in the same batch. After this phase, s_L^i stores the evaluation v_i of itself. In Fig. 2-c, the action values of s_L is given by:

$$Q(s_L, a) = \max v(s_L^i), \tag{11}$$

and its ancestor nodes with each step $j \leq L$ are updated in a backward pass by:

$$Q(s_j, a_j) = \max_{s_{j+1}|s_j, a_j \to s_{j+1}} Q(s_{j+1}, a_{j+1}),$$
(12)

and the visit count N(s, a) of the each edge in this path is also increased.

When a certain number of simulations are implemented, the action in the first edge with most visit times from s_0 is chosen. If more than one action have the same maximum visit count, the edge with the maximum action value is chosen.

In our search algorithm, we do not choose a big simulation times to make U(s, a) approach zero because the dependence of frames decays with the increasing distance. Thus, we let p(s, a) always play a role in the selection phase and help prune away some inferior branches. Furthermore, our method ensures that each leaf node is judged by prior probability and value together. The pseudo code of our method describes the overall tree search process, as shown in Algorithm 1.

IV. EXPERIMENTS

In this section, we evaluate our proposed deep reinforcement learning method for surgical gesture recognition on the popular public JIGSAWS [6], [35] dataset. We design experiments to answer the following two questions: 1) Does the tree search algorithm produce a better testing outcome? 2) What role does each component in the framework play in the performance boost?

A. Dataset

We use the JIGSAWS, a public dataset captured by the *da Vinci* Surgical System (dVSS, Intuitive Surgical Inc., CA, USA). It consists of video and kinematic data from eight surgeons in three different levels of robotic surgical experience. The manual annotations describing the ground truth gesture classes for each frame are available. We use the video data from the suturing task with total 10 different gestures, i.e., reaching for the needle with right hand (G1), positioning the tip of the needle (G2), etc. There are 39 sequences in total and lengths are a few minutes.

B. Evaluation metrics

We examine three different evaluation metrics for different approaches: (i) Accuracy, i.e., the percentage of correctly recognized frames in a video. (ii) Edit score [18], the normalized Algorithm 1 Tree search algorithm

•
Input: Current states, search times n
Output: Refined action a^*
Initialize the root node s_0 according to current states
for $i = 1, n$ do
Start from s_0
Go through the tree using Eq. (9) until a leaf node s_L
if s_L is not end state then
Expand all its child nodes
Evaluate s_L to output $\{p_i\}$ using Eq. (5)
Compute $\{v_i\}$ of its child nodes using Eq. (6–7)
end if
Update visit count of these nodes
Update action values of the visited nodes by Eq. (12)
end for
if only one $N(s_0, a)$ is maximum then
$a^* \leftarrow \arg \max N(s_0, a)$
else
$a^* \leftarrow \arg \max(N(s_0, a) + Q(s_0, a))$
end if
return a*

Levenshtein distance between predicted gesture sequence and ground truth. (iii) F1@k score [20] with different thresholds. It penalizes over-segmentation errors while does not for minor temporal shifts between the predictions and ground truth. Under this criterion, each predicted gesture segment is considered true positive if its Intersection over Union (IoU) towards the corresponding ground truth is above the threshold and vice versa. Then, F1 score is computed using precision and recall by: F1 = $2 \frac{prec*recall}{prec+recall}$.

C. Implementation details

We follow the leave-one-user-out (LOUO) setup for crossvalidation, which is the same as used in [6]. And one model is trained for each experiment with one left-out user. The final evaluation metrics are calculated for each video in the test dataset and then averaged. A TCN is trained to generate features for the policy and value network.

As a baseline for the proposed approach, we re-implement the method in [14] as policy network with one minor change, where actions are chosen deterministically, i.e., the action with maximum probability is executed, rather than using a stochastic strategy in testing stages. As for the value network, we also adopt the same parameters for (k_s, k_l) and α as the policy network, i.e., (4, 21) and 0.1. As there are 10 gesture classes in this dataset, the search tree expands 20 child nodes each time. The length K of training sequences increases from 20 to 100 with an interval of 10. Half of the training data for the value network are generated using random actions. We set the threshold of conducting tree search as 0.98. The constant c_{puct} and search times are set to 1.5 and 10 respectively.

D. Experimental results and ablation analysis

We perform experiments to test the abilities of the policy network, value network, and our combined network. The

TABLE I Ablation experiments on tree search with different search times.

	Policy		Value		Policy+Value	
Search times	Acc	Edit	Acc	Edit	Acc	Edit
0	81.52	87.87	80.91	88.34	81.67	87.94
10	-		80.99	87.74	81.67	88.53
20	-		80.99	87.74	81.70	88.24
30	-		81.02	88.16	81.61	88.22
40	-		81.01	88.16	81.69	87.86

action with the biggest probability output by the policy network is directly used to segment an episode. Note that the tree search algorithm cannot be carried out with only the policy network because its output is conditional probability precisely. By contrast, the value network gives the estimated rewards for all the elements in the action set and the action with the maximum estimation is executed. Since the relationships between the current frame and future frames are limited and indefinite, we apply different search times for the proposed method. In fact, with only the value network, tree search can also be realized by assigning each action an equal prior probability. Thus, we also evaluate the tree search model with information only from the value network.

1) Testing of each component: Table I summarizes the segmentation results respect to different search times. When searching 10 times for each consideration, the combined method achieves the highest segment-level edit score at a negligible cost of accuracy. Combining the policy and value network always outperforms the two individual networks concerning the frame-level accuracy. Also, the results of the value network indicate the importance of the policy network. The scores are not always going up with the increment of search times, which implies the limited effectiveness of the temporal information. Although it seems that the decisions of past frames are independent of the future choice of action, results of the value network show that they do help to choose a right class, at least on a segment level. By the way, the value network trained by supervised learning also achieves reasonable performance since this is a special reinforcement learning problem with expert data available.

2) Behaviors of the policy network: To inspect the detailed behavior of the policy network, a prediction example generated is visualized. As shown in Fig. 3, the predicted classes follow the trend of ground truth (Please refer to [6] for gesture classification numbers). We also plot the maximum probability for each frame to examine its confidence in an episode. It is interesting that the policy network tends to be ambiguous at gesture boundaries. Most of the time, it is certain to make the right decision although it misses the right actions for some parts with high confidence. Since the tree search is only applied at the uncertain frames, the improvement relative to the policy network mainly depends on the more accurate recognition of boundaries. The oversegmentation problem is also alleviated as the edit score is raised. Furthermore, we show a prediction example of the segmentation outcomes of direct decisions by the policy network and rectified decisions using tree search. As shown

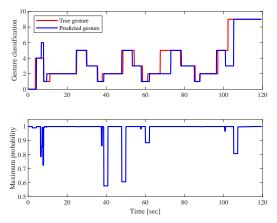


Fig. 3. In the upper part, we present the recognition results from the policy network and ground truth in one complete video; in the lower part, the corresponding predicted probabilities are shown which are used to choose the executed action.

in Fig. 4, one gesture is missed in the second half of the episode by the policy network. By contrast, the missing gesture is recognized by our proposed method.

3) Overall performances: Table II shows the experimental results on video data. Our tree search based method is compared with the original TCN, RL based method, and other recent works. The evaluation metrics are accuracy, edit score and F1 score with the IoU threshold set to 10%, 25%, 50% respectively. Compared with existing works, our approach achieves higher scores given all evaluation criterion. The reproduced outcome using RL based method attains almost the same performances as reported in [14]. For the value network, its performance is obtained without tree search. Interestingly, the policy network enjoys a superior ability on accuracy than the value network, while the value network behaves better on edit score. Through tree search for 10 times, the two cooperate to create an even better outcome. The processing time for the 10 times search setting and [14] are 25.4 s and 6.2 s, respectively, which are completely enough for an online mode given the total length of videos (73 mins). The additional time of our method is caused by re-considerations of 13% frames.

V. DISCUSSIONS

The proposed method is a search-based algorithm which makes it more generic for decision problems. The problem formulated using RL framework here is a special case that the agent's actions do not affect the transfer of the environment. Therefore, the interactions of adjacent actions are



Fig. 4. Color-coded ribbon illustration of surgical gesture from a complete video. We present (1) the ground truth (2) recognition results from the policy network (3) rectified predictions by tree search. Each color stands for a gesture class. The method based on tree search could recognize the missing gesture of the policy network.

TABLE II RESULTS ON THE SUTURING TASK OF JIGSAWS.

Method	Acc	Edit	F1@{10,25,50}			
MsM-CRF [12]	71.78	-	-			
Seg-ST-CNN [18]	74.22	66.56		-		
TCN [19]	81.4	83.1		-		
TCN+Deep RL [14]	81.43	87.96	92.0	90.5	82.2	
Policy Net	81.52	87.87	92.20	90.86	82.77	
Value Net	80.91	88.34	92.32	90.10	81.36	
Policy+Value (Ours)	81.67	88.53	92.68	90.99	83.15	

quite limited. Our method makes the agent act in a humanlike manner by jointly leveraging two networks. The policy network gives quick decisions and the value network offers meticulous selections. The intuition is that the value network could rectify the policy network's faults by providing advice from a different perspective.

Our work is novel in terms of formulating the surgical video gesture recognition task into a path searching problem. Rather than purely relying on a policy network as Liu and Jiang [14] recently investigated, we further introduce a value network into the framework, by borrowing the spirit of AlphaGo [25], [26]. More importantly, we develop a tree search algorithm associated with the value network for leveraging global information. In the problem setting of online prediction for the surgical gesture, future frames are not available to the system. By taking advantage of our proposed tree search algorithm, predictions of future frames can be explosively considered for helping make decisions on the current time step. As a nearly online mode, another alternative solution of missing future frames is to output slightly delayed gesture predictions, which makes the proposed tree search feasible. In practice, such a value network functions together with the policy network, when a frame receives a less confident decision by the policy network. In other words, the value network is an inseparable module to compensate defective predictions from the policy network. We think our introduced insight will inspire more future studies on using reinforcement learning for surgical video analysis. For our future work, we plan to employ disparate features (e.g., visual and kinematic data) to train the two networks respectively, for further stimulating complementarity of the policy and value networks.

VI. CONCLUSIONS

In this paper, we propose a novel method based on tree search for surgical video segmentation problems. The tree search algorithm unites the outputs from different neural networks. During tree search, prior probabilities from the policy network narrow down the search space and guide the search directions together with evaluations from the value network. Due to a more comprehensive consideration of action selections, the suggested approach outperforms the baseline methods as well as the existing works on JIGSAWS dataset in terms of different metrics. To conclude, we highlight the benefit of introducing the contemplation ability for the agent when getting confused about the direct decisions, which is of great importance in the medical field.

REFERENCES

- B. van Amsterdam, H. Nakawala, E. De Momi, and D. Stoyanov, "Weakly supervised recognition of surgical gestures," in *International Conference on Robotics and Automation*. IEEE, 2019, pp. 9565–9571.
- [2] R. DiPietro, N. Ahmidi, A. Malpani, M. Waldram, G. I. Lee, M. R. Lee, S. S. Vedula, and G. D. Hager, "Segmenting and classifying activities in robot-assisted surgery with recurrent neural networks," *International Journal of Computer Assisted Radiology and Surgery*, pp. 1–16, 2019.
- [3] C. E. Reiley and G. D. Hager, "Task versus subtask surgical skill evaluation of robotic minimally invasive surgery," in *International Conference on Medical Image Computing and Computer-Assisted Intervention.* Springer, 2009, pp. 435–442.
- [4] B. Varadarajan, C. Reiley, H. Lin, S. Khudanpur, and G. Hager, "Data-derived models for segmentation with application to surgical assessment and training," in *International Conference on Medical Image Computing and Computer-Assisted Intervention*. Springer, 2009, pp. 426–434.
- [5] B. Poursartip, M.-E. LeBel, R. V. Patel, M. D. Naish, and A. L. Trejos, "Analysis of energy-based metrics for laparoscopic skills assessment," *IEEE Transactions on Biomedical Engineering*, vol. 65, no. 7, pp. 1532–1542, 2018.
- [6] N. Ahmidi, L. Tao, S. Sefati, Y. Gao, C. Lea, B. B. Haro, L. Zappella, S. Khudanpur, R. Vidal, and G. D. Hager, "A dataset and benchmarks for segmentation and recognition of gestures in robotic surgery," *IEEE Transactions on Biomedical Engineering*, vol. 64, no. 9, pp. 2025– 2041, 2017.
- [7] O. Dergachyova, D. Bouget, A. Huaulmé, X. Morandi, and P. Jannin, "Automatic data-driven real-time segmentation and recognition of surgical workflow," *International Journal of Computer Assisted Radiology and Surgery*, vol. 11, no. 6, pp. 1081–1089, 2016.
- [8] N. Preda, F. Ferraguti, G. De Rossi, C. Secchi, R. Muradore, P. Fiorini, and M. Bonfè, "A cognitive robot control architecture for autonomous execution of surgical tasks," *Journal of Medical Robotics Research*, vol. 1, no. 04, p. 1650008, 2016.
- [9] Y.-Y. Tsai, B. Huang, Y. Guo, and G.-Z. Yang, "Transfer learning for surgical task segmentation," in *International Conference on Robotics* and Automation. IEEE, 2019, pp. 9166–9172.
- [10] D. T. Tran, R. Sakurai, H. Yamazoe, and J.-H. Lee, "Phase segmentation methods for an automatic surgical workflow analysis," *International Journal of Biomedical Imaging*, vol. 2017, 2017.
- [11] L. Tao, E. Elhamifar, S. Khudanpur, G. D. Hager, and R. Vidal, "Sparse hidden markov models for surgical gesture classification and skill evaluation," in *International Conference on Information Processing* in Computer-Assisted Interventions. Springer, 2012, pp. 167–177.
- [12] L. Tao, L. Zappella, G. D. Hager, and R. Vidal, "Surgical gesture segmentation and recognition," in *International Conference on Medical Image Computing and Computer-Assisted Intervention*. Springer, 2013, pp. 339–346.
- [13] E. Mavroudi, D. Bhaskara, S. Sefati, H. Ali, and R. Vidal, "End-toend fine-grained action segmentation and recognition using conditional random field models and discriminative sparse coding," in *Winter Conference on Applications of Computer Vision*. IEEE, 2018, pp. 1558–1567.
- [14] D. Liu and T. Jiang, "Deep reinforcement learning for surgical gesture segmentation and classification," in *International Conference* on Medical Image Computing and Computer-Assisted Intervention. Springer, 2018, pp. 247–255.
- [15] S. H. Lee, I. H. Suh, S. Calinon, and R. Johansson, "Autonomous framework for segmenting robot trajectories of manipulation task," *Autonomous Robots*, vol. 38, no. 2, pp. 107–141, 2015.
- [16] S. Krishnan, A. Garg, S. Patil, C. Lea, G. Hager, P. Abbeel, and K. Goldberg, "Transition state clustering: Unsupervised surgical trajectory segmentation for robot learning," in *Robotics Research*. Springer, 2018, pp. 91–110.
- [17] R. DiPietro, C. Lea, A. Malpani, N. Ahmidi, S. S. Vedula, G. I. Lee, M. R. Lee, and G. D. Hager, "Recognizing surgical activities with recurrent neural networks," in *International Conference on Medical Image Computing and Computer-Assisted Intervention*. Springer, 2016, pp. 551–558.
- [18] C. Lea, A. Reiter, R. Vidal, and G. D. Hager, "Segmental spatiotemporal CNNs for fine-grained action segmentation," in *European Conference on Computer Vision*. Springer, 2016, pp. 36–52.

- [19] C. Lea, R. Vidal, A. Reiter, and G. D. Hager, "Temporal convolutional networks: A unified approach to action segmentation," in *European Conference on Computer Vision Workshops*. Springer, 2016, pp. 47– 54.
- [20] C. Lea, M. D. Flynn, R. Vidal, A. Reiter, and G. D. Hager, "Temporal convolutional networks for action segmentation and detection," in *Proceedings of the IEEE Conference on Computer Vision and Pattern Recognition*, 2017, pp. 156–165.
- [21] K. He, X. Zhang, S. Ren, and J. Sun, "Deep residual learning for image recognition," in *Proceedings of the IEEE Conference on Computer Vision and Pattern Recognition*, 2016, pp. 770–778.
- [22] Y. Jin, Q. Dou, H. Chen, L. Yu, J. Qin, C.-W. Fu, and P.-A. Heng, "SV-RCNet: workflow recognition from surgical videos using recurrent convolutional network," *IEEE Transactions on Medical Imaging*, vol. 37, no. 5, pp. 1114–1126, 2017.
- [23] O. Zisimopoulos, E. Flouty, I. Luengo, P. Giataganas, J. Nehme, A. Chow, and D. Stoyanov, "DeepPhase: surgical phase recognition in CATARACTS videos," in *International Conference on Medical Image Computing and Computer-Assisted Intervention*. Springer, 2018, pp. 265–272.
- [24] D. Itzkovich, Y. Sharon, A. Jarc, Y. Refaely, and I. Nisky, "Using augmentation to improve the robustness to rotation of deep learning segmentation in robotic-assisted surgical data," in *International Conference on Robotics and Automation*, 2019, pp. 5068–5075.
- [25] D. Silver, A. Huang, C. J. Maddison, A. Guez, L. Sifre, G. Van Den Driessche, J. Schrittwieser, I. Antonoglou, V. Panneershelvam, M. Lanctot *et al.*, "Mastering the game of Go with deep neural networks and tree search," *Nature*, vol. 529, no. 7587, p. 484, 2016.
- [26] D. Silver, J. Schrittwieser, K. Simonyan, I. Antonoglou, A. Huang, A. Guez, T. Hubert, L. Baker, M. Lai, A. Bolton *et al.*, "Mastering the game of go without human knowledge," *Nature*, vol. 550, no. 7676, p. 354, 2017.
- [27] R. Coulom, "Efficient selectivity and backup operators in Monte-Carlo tree search," in *International Conference on Computers and Games*. Springer, 2006, pp. 72–83.
- [28] M. P. Schadd, M. H. Winands, H. J. Van Den Herik, G. M.-B. Chaslot, and J. W. Uiterwijk, "Single-player Monte-Carlo tree search," in *International Conference on Computers and Games*. Springer, 2008, pp. 1–12.
- [29] R. S. Sutton and A. G. Barto, *Reinforcement learning: An introduction*. MIT press, 2018.
- [30] C. B. Browne, E. Powley, D. Whitehouse, S. M. Lucas, P. I. Cowling, P. Rohlfshagen, S. Tavener, D. Perez, S. Samothrakis, and S. Colton, "A survey of Monte Carlo tree search methods," *IEEE Transactions* on Computational Intelligence and AI in Games, vol. 4, no. 1, pp. 1–43, 2012.
- [31] A. Richard and J. Gall, "Temporal action detection using a statistical language model," in *Proceedings of the IEEE Conference on Computer Vision and Pattern Recognition*, 2016, pp. 3131–3140.
- [32] J. Schulman, S. Levine, P. Abbeel, M. Jordan, and P. Moritz, "Trust region policy optimization," in *International Conference on Machine Learning*, 2015, pp. 1889–1897.
- [33] D. P. Kingma and J. Ba, "Adam: A method for stochastic optimization," arXiv preprint arXiv:1412.6980, 2014.
- [34] V. Michalski, R. Memisevic, and K. Konda, "Modeling deep temporal dependencies with recurrent grammar cells," in Advances in Neural Information Processing Systems, 2014, pp. 1925–1933.
- [35] Y. Gao, S. S. Vedula, C. E. Reiley, N. Ahmidi, B. Varadarajan, H. C. Lin, L. Tao, L. Zappella, B. Béjar, D. D. Yuh *et al.*, "JHU-ISI gesture and skill assessment working set (JIGSAWS): A surgical activity dataset for human motion modeling," in *Modeling and Monitoring of Computer Assisted Interventions (M2CAI)–MICCAI Workshop*, 2014, pp. 1–10.